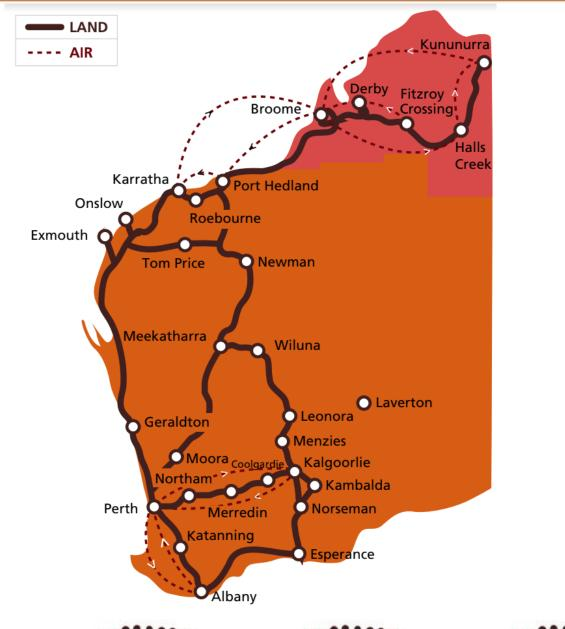
Barriers to Equitable Eyecare: Outback Australia















Hub and Spoke

Monthly visits to 6 regional towns







Telehealth Outcomes

- Halved wait times for surgery
- 10 x increased accessibility for Aboriginal patients when on-call service introduced
- High patient satisfaction
- Systematic review showed outcomes were equal or better with TH
- Improves surgeon efficiency and reduces duplication of services e.g. no pre or post op visits













Al Research Partners



INSTITUTE OF OPHTHALMOLOGY

















Deep Learning to Detect OCT-derived Diabetic Macular Edema from Color Retinal Photographs

A Multicenter Validation Study

Xinle Liu, PhD,^{1,†} Tayyeba K. Ali, MD,^{2,9,†} Preeti Singh, MS,¹ Ami Shah, MD,² Scott Mayer McKinney, MS,¹ Paisan Ruamviboonsuk, MD,³ Angus W. Turner, MSc, FRANZCO,^{4,5} Pearse A. Keane, MD, FRCOphth,⁶ Peranut Chotcomwongse, MD,³ Variya Nganthavee, MD,³ Mark Chia, MBBS, MMed,^{4,6} Josef Huemer, MD,⁶ Jorge Cuadros, OD, PhD,⁷ Rajiv Raman, MBBS, MS,⁸ Greg S. Corrado, PhD,¹ Lily Peng, MD, PhD,¹ Dale R. Webster, PhD,¹ Naama Hammel, MD,¹ Avinash V. Varadarajan, MS,¹ Yun Liu, PhD,¹ Reena Chopra, BSc,^{1,6} Pinal Bavishi, BE¹

DLS development datasets: ≅ Thailand, ﷺ UK and ≝ US DLS validation datasets: ﷺ Australia, ≅ India, ≅ Thailand and ﷺ UK

Comparison: Human experts grading for hard exudates within 1500 microns on color fundus photographs

Image for DLS input and expert review: Color fundus photograph



Reference standard: CST ≥ 300 microns from optical coherence tomography









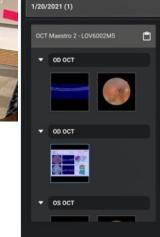






#TOPCON

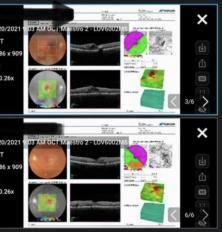
300CT-1Maestro2




Group by Date 💙

÷





Ser.



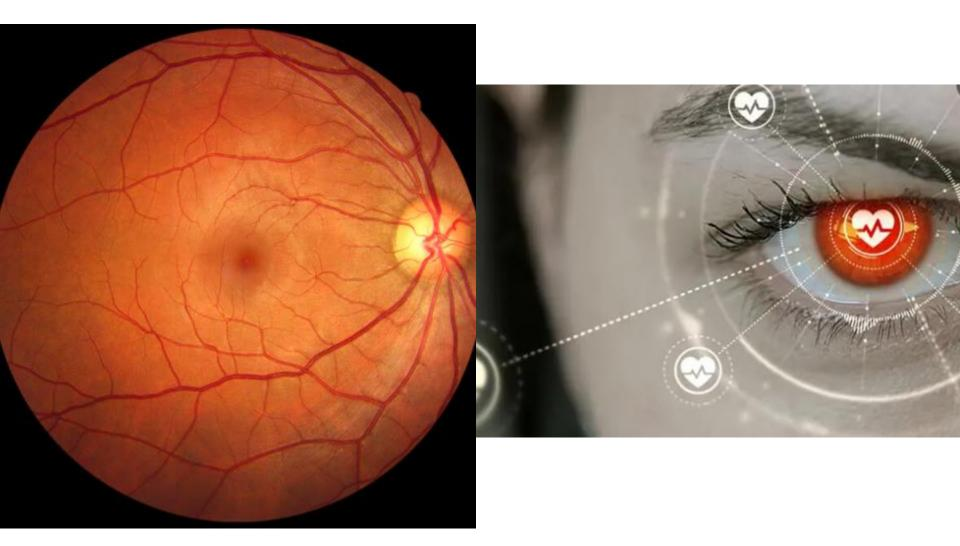




•











Challenge

Reimagining regional and remote health care







Lions Outback Vision NW Eye Hub

State-wide telehealth and outreach surgery from a new Broome Base

Funding supporters: Wen Giving/Hawaiian Federal and State Govt. Zeiss Topcon Alcon Novartis Fred Hollows Foundation Australian Capital Equity



